

SURGICAL SCRUB STATIONS







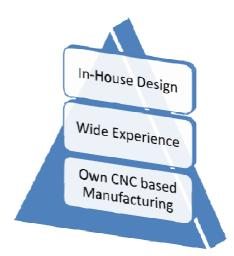


CREATIVE Healthtech Pvt Ltd a team of Engineers having vast experience in the medical engineering field, and are dedicated towards offering products which are highly precise and well engineered. The pre-engineered Modular operation theatre not only solves the problem but also facilitates speedy construction, high quality finish in prevention of contamination build up, long durability, robust and flexible design for future expansion, ease of maintenance.

We also excel in providing Hospital design and execution by using latest international & NABH standards. Our excellence in all spheres of our operations has made us a renowned name in the medical field since 2008.

We are providing Complete Hospital Solution under one roof. Factory is fully equipped with different type of CNC automated & Manual machines for quality Products.

Company is an ISO9001:2015 certified and its products are CE compliance apart from the other certifications i.e. ISO14001, ISO18001, GMP, ISO13485.







CR-FF-1AMF 1 BAY FOOT OPERATED





MODEL: FLOOR MODEL, FLOOR MOUNTED: CR-FF-1AMF

MOC: STAINLESS STEEL SS304

SPOUT: JAQUAR MAKE SPOUT

OPERATION: MANUAL FOOT OPERATED

OPTIONS: AVAILABLE IN AUTOMATIC SENSOR,

MANUAL ELBOW OPERATED

OPTIONS: AUTOMATIC THERMOSTATIC MIXER

SIZE: 900MM(L) X 560MM (W) X 1380MM (H)

OPTIONS: SAME MODEL AVAILABLE IN 1 BAY/ 2 BAY/ 3 BAY





CR-FF-1AMFS 1 BAY SENSOR+FOOT OPERATED





MODEL: FLOOR MODEL, WALL MOUNTED: CR-FF-1AMFS

MOC: STAINLESS STEEL SS304

SPOUT: JAQUAR MAKE SPOUT

OPERATION: AUTOMATIC SENSOR & MANUAL FOOT OPERATED

OPTIONS: AVAILABLE IN MANUAL ELBOW MIXER,

MANUAL ELBOW OPERATED

OPTIONS: AUTOMATIC THERMOSTATIC MIXER

SIZE: 900MM(L) X 560MM (W) X 1380MM (H)

OPTIONS: SAME MODEL AVAILABLE IN 1 BAY/ 2 BAY/ 3 BAY





CR-FF-2AMF 2 BAY FOOT OPERATED



MODEL: FLOOR MODEL, WALL MOUNTED: CR-FF-2AMF

MOC: STAINLESS STEEL SS304

SPOUT: JAQUAR MAKE SPOUT

OPERATION: MANUAL FOOT OPERATED

OPTIONS: AVAILABLE IN AUTOMATIC SENSOR,

MANUAL ELBOW SPOUT, MIXER SPOUT OPERATED

OPTIONS: AUTOMATIC THERMOSTATIC MIXER

SIZE: 1500MM(L) X 560MM (W) X 1380MM (H)

OPTIONS: SAME MODEL AVAILABLE IN 1 BAY/ 2 BAY/ 3 BAY





CR-FF-2AMFST/ 2AMFS 1 BAY SENSOR+ FOOT OPERATED



MODEL: FLOOR MODEL, WALL MOUNTED: CR-FF-2AMFST/2AMFS

MOC: STAINLESS STEEL SS304

SPOUT: JAQUAR MAKE SPOUT

OPERATION: SENSOR, TIMER, MANUAL FOOT OPERATED

OPTIONS: AVAILABLE IN AUTOMATIC SENSOR,

MANUAL ELBOW OPERATED

OPTIONS: AUTOMATIC THERMOSTATIC MIXER

SIZE: 1500MM(L) X 560MM (W) X 1380MM (H)

OPTIONS: SAME MODEL AVAILABLE IN 1 BAY/ 2 BAY/ 3 BAY





CR-FF-3AMF 3 BAY FOOT

CR-FF-3AMF 3 BAY FOOT + ELBOW

MODEL: FLOOR MODEL WALL MOUNTED CR-FW-3AMF/3AMFE

MOC: STAINLESS STEEL SS304

SPOUT: JAQUAR MAKE SPOUT

OPERATION: MANUAL FOOT OPERATED

OPTIONS: AVAILABLE IN AUTOMATIC SENSOR,

MANUAL ELBOW OPERATED

OPTIONS: AUTOMATIC THERMOSTATIC MIXER

SIZE: 2100MM(L) X 560MM (W) X 1380MM (H)

OPTIONS: SAME MODEL AVAILABLE IN 1 BAY/ 2 BAY/ 3 BAY





MODEL: FLOOR MODEL- WALL MOUNTED: CR-FW-3AMFSK

MOC: STAINLESS STEEL SS304

SPOUT: JAQUAR MAKE SPOUT

OPERATION: SENSOR, MANUAL FOOT, KNEE OPERATED

OPTIONS: KNEE OPERATED SOAP DISPENCER

PRESSURE JET WASH

OPTIONS: AUTOMATIC THERMOSTATIC MIXER

SIZE: 2250MM(L) X 560MM (W) X 1380MM (H)

OPTIONS: SAME MODEL AVAILABLE IN 1 BAY/ 2 BAY/ 3 BAY





MODEL: FLOOR MODEL FLOOR MOUNTED CR-FF-2AMFSS



MOC: STAINLESS STEEL SS304

SPOUT: JAQUAR MAKE SPOUT

OPERATION: SENSOR, MANUAL FOOT

OPTIONS: KNEE OPERATED SOAP DISPENCER

ELBOW OPERATED

OPTIONS: AUTOMATIC THERMOSTATIC MIXER

SIZE: 1500MM(L) X 560MM (W) X 1100MM (H)

OPTIONS: SAME MODEL AVAILABLE IN 1 BAY/ 2 BAY/ 3 BAY





MODEL: FLOOR MODEL- WALL MOUNTED, CR-FW-2AMFST-C

MOC: STAINLESS STEEL SS304

SPOUT: JAQUAR MAKE SPOUT

OPERATION: SENSOR, MANUAL FOOT

OPTIONS: KNEE OPERATED SOAP DISPENCER

ELBOW OPERATED

OPTIONS: AUTOMATIC THERMOSTATIC MIXER

SIZE: 2000MM(L) X 560MM (W) X 1380MM (H)

OPTIONS: SAME MODEL AVAILABLE IN 1 BAY/ 2 BAY/ 3 BAY







MODEL: WALL MODEL- WALL MOUNTED, CR-WW-1AME-C

MOC: STAINLESS STEEL SS304

SPOUT: JAQUAR MAKE SPOUT

OPERATION: MANUAL ELBOW OPERATED

OPTIONS: ELBOW OPERATED SOAP DISPENCER

SENSOR OPERATED

OPTIONS: AUTOMATIC THERMOSTATIC MIXER

SIZE: 900MM(L) X 560MM (W) X 850MM (H)

OPTIONS: SAME MODEL AVAILABLE IN 1 BAY/ 2 BAY/ 3 BAY







MODEL: WALL MODEL- WALL MOUNTED, CR-WW-1AMES

MOC: STAINLESS STEEL SS304

SPOUT: JAQUAR MAKE SPOUT

OPERATION: AUTOMATIC SENSOR & MANUAL ELBOW OPERATED


OPTIONS: ELBOW OPERATED SOAP DISPENCER

OPTIONS: AUTOMATIC THERMOSTATIC MIXER

SIZE: 900MM(L) X 560MM (W) X 850MM (H)

OPTIONS: SAME MODEL AVAILABLE IN 1 BAY/ 2 BAY/ 3 BAY





MODEL: WALL MODEL- WALL MOUNTED, CR-WW-MMEM

MOC: STAINLESS STEEL SS304

SPOUT: JAQUAR MAKE ELBOW MIXER SPOUT

OPERATION: MANUAL ELBOW OPERATED MIXER SPOUT


OPTIONS: ELBOW OPERATED SOAP DISPENCER

OPTIONS: AUTOMATIC THERMOSTATIC MIXER

SIZE: 900MM(L) X 560MM (W) X 850MM (H)

OPTIONS: SAME MODEL AVAILABLE IN 1 BAY/ 2 BAY/ 3 BAY





MODEL: WALL MODEL- WALL MOUNTED, CR-WW-ME-MINI

MOC: STAINLESS STEEL SS304

SPOUT: JAQUAR MAKE ELBOW SPOUT

OPERATION: MANUAL ELBOW OPERATED SPOUT

OPTIONS: ELBOW OPERATED SOAP DISPENCER

OPTIONS: AUTOMATIC THERMOSTATIC MIXER/ MANUAL MIXER

SIZE: 900MM(L) X 350MM (W) X 650MM (H)

OPTIONS: SAME MODEL AVAILABLE IN 1 BAY/ 2 BAY/ 3 BAY





MODEL: WALL MODEL- WALL MOUNTED, CR-WW-ME-MINI

MOC: STAINLESS STEEL SS304

SPOUT: JAQUAR MAKE ELBOW SPOUT

OPERATION: MANUAL ELBOW OPERATED SPOUT

OPTIONS: ELBOW OPERATED SOAP DISPENCER

OPTIONS: AUTOMATIC THERMOSTATIC MIXER/ MANUAL MIXER

SIZE: 900MM(L) X 350MM (W) X 650MM (H)

OPTIONS: SAME MODEL AVAILABLE IN 1 BAY/ 2 BAY/ 3 BAY







MODEL: WALL MODEL- WALL MOUNTED, CR-WW-MEM

MOC: STAINLESS STEEL SS304

SPOUT: JAQUAR MAKE ELBOW SPOUT

OPERATION: MANUAL ELBOW OPERATED MIXER SPOUT

OPTIONS: ELBOW OPERATED SOAP DISPENCER

OPTIONS: AUTOMATIC THERMOSTATIC MIXER/ MANUAL MIXER

SIZE: 900MM(L) X 450MM (W) X 750MM (H)

OPTIONS: SAME MODEL AVAILABLE IN 1 BAY/ 2 BAY/ 3 BAY







MODEL: FLOOR STAND MODEL, CR-FS-SK

MOC: STAINLESS STEEL SS304

OPERATION: CUSTOMIZED SINK

SIZE: 600MM(L) X 600MM (W) X 1000MM (H)

OPTIONS: SAME MODEL AVAILABLE IN DIFFERENT SIZES





MODEL: FLOOR STAND MODEL, CR-FS-S

MOC: STAINLESS STEEL SS304

OPERATION: CUSTOMIZED SINK

SIZE: 500MM(L) X 500MM (W) X 900MM (H)

OPTIONS: SAME MODEL AVAILABLE IN DIFFERENT SIZES





MODEL: FLOOR STAND MODEL, CR-FS-SKC

MOC: STAINLESS STEEL SS304

OPERATION: CUSTOMIZED SINK

SIZE: 750MM(L) X 600MM (W) X 1000MM (H)

OPTIONS: SAME MODEL AVAILABLE IN DIFFERENT SIZES





MODEL: FLOOR STAND MODEL, CR-FS-SKC

MOC: STAINLESS STEEL SS304

OPERATION: CUSTOMIZED SINK

SIZE: 1200MM(L) X 600MM (W) X 1000MM (H)

OPTIONS: SAME MODEL AVAILABLE IN DIFFERENT SIZES



MODEL: ON WHEELS MODEL, WITH WATER STORAGE TANK CR-WSTS-C



MOC: STAINLESS STEEL SS304


OPERATION: SENSOR OPERATED- CUSTOMIZED SINK

SIZE: 500MM(L) X 500MM (W) X 1400MM (H)

OPTIONS: SAME MODEL AVAILABLE IN DIFFERENT SIZES







MODEL: WALL MOUNTED: CR- CATHETER WASH

MOC: STAINLESS STEEL SS304

SPOUT: JAQUAR MAKE SPOUT

OPERATION: MANUAL ELBOW SPOUT, CATHETER WASH POINTS

OPTIONS: AVAILABLE IN AUTOMATIC SENSOR,

OPTIONS: AUTOMATIC THERMOSTATIC MIXER

SIZE: 900MM(L) X 560MM (W) X 1380MM (H)

OPTIONS: SAME MODEL AVAILABLE IN 1 BAY/ 2 BAY/ 3 BAY



CUSTOMIZED SCRUB STATIONS, CATHETER WASH, INSTRUMENT WASH SINK AVAILABLE

CREATIVE HEALTHTECH PVT LTD

394, UDYOG KENDRA-2, ECOTECH-3 GREATER NOIDA (UP) 9811339989, 9911924646, 9911594646 INFO@CREATIVEMODULAROT.CO.IN

CREATIVE.MEDICAL@GMAIL.COM